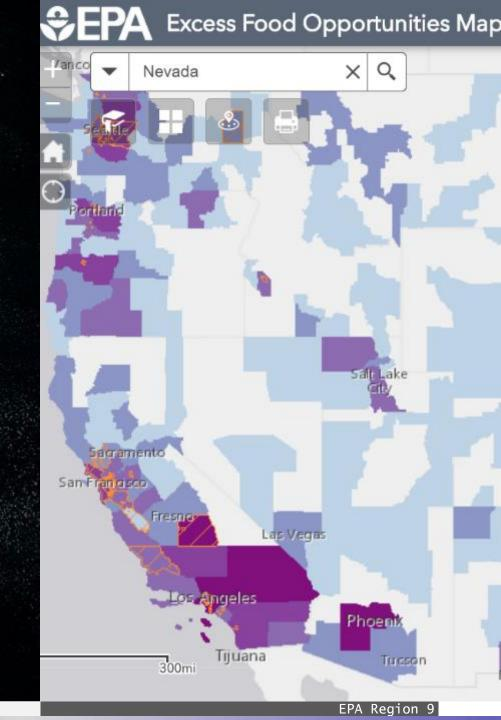
Using EPA's Excess Food
Opportunities Map
as a starting point for
estimating food waste
generated and managed
in Nevada

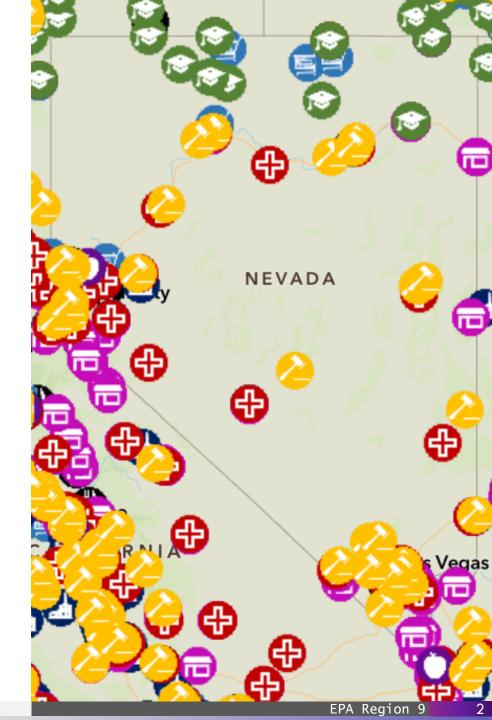
Presentation to Food for People Not Landfills Subcommittee

November 9, 2020



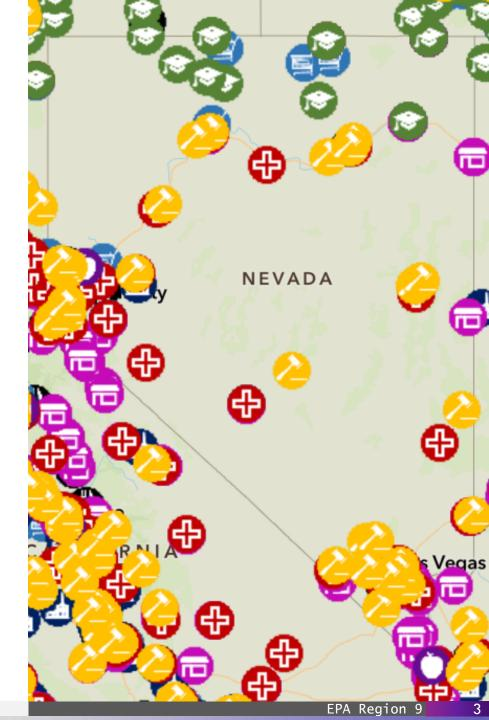
EPA's Excess Food Opportunities Map

- Informs waste management and food recovery at the local level, and identify potential sources of organic feedstocks, infrastructure gaps, and alternatives to landfill
- Supports diversion of excess food from landfills through the identification and display of establishment-specific information about potential generators and recipients of excess food
- "Excess Food" refers to food whether processed, semi-processed or raw
 that is intended for human consumption but was removed from the supply chain



EPA's Excess Food Opportunities Map

- Includes potential excess food generators and low/high estimates for their amount of excess food
 - food manufacturing and processing facilities
 - food wholesale and retail
 - restaurants and food services
 - hospitality industry
 - healthcare facilities
 - educational institutions
 - correctional facilities
 - food banks
- Includes potential excess food recipients:
 - anaerobic digestion facilities
 - composting facilities
 - food banks



Excess Food Generators

Food Manufacturing and Processing Facilities



397 listed for Nevada

Estimated excess food generated: Low-end estimate -- **9,539 tons***Doesn't include 39 facilities for which we had insufficient data to develop estimates

Data Source: Represents food manufacturers and processors associated with 46 NAICS codes. Establishment-specific information except the annual excess food estimate was licensed to the EPA from Hoovers, Inc. in 2018

The generation factors from three, relevant, original research studies were used to calculate excess food generation when multiplied by each facilities' annual sales revenue.

SOURCE	YEAR	FACTOR	UNIT									
FWRA	2016	0.17	lbs/revenue/year									EXCESS FOOD
BSR	2014	0.053	lbs/revenue/year		NAICS_CODE	ADDRESS	СІТУ	COUNTY	STATE	ZIP_CODE	TON YEAR LOWEST	TON YEAR HIGHEST
BSR	2013	0.062	lbs/revenue/year		311340	5428 Green Horn St	Las Vegas	Clark County	NV	89118	0.10	0.40
	r orgiven bottimg group , me	SOTE DITTIK MATATA	cturing		312111	7024 Bluebird Wing St	North Las Vegas	Clark County	NV	89084	0.60	2.00
	G & S Packaging Solutions LLC	Animal (except Po	ultry) Slaughtering		311611	2531 Sutro St	Reno	Washoe County	NV	89512	0.70	2.40
	Sin City Suckers	Nonchocolate Co	nfectionery Manufacturing		311340	3330 W Hacienda Ave Ste 409	Las Vegas	Clark County	NV	89118	0.70	2.10
	Active Health Foods, Inc.	Chocolate and Co	nfectionery Manufacturing fron	n Cacao Beans	311351	10120 S Eastern Ave	Henderson	Clark County	NV	89052	0.80	2.50
	Royal Fox Farms	Fur-Bearing Anima	al and Rabbit Production		112930	129 Lower Colony Rd	Wellington	Lyon County	NV	89444	0.80	2.40
	Sweet Spiralhorn LLC	Retail Bakeries			311811	377 Cascade Mist Ave	Las Vegas	Clark County	NV	89123	0.80	2.60
	Mmm Mmm Good	Cookie and Cracke	er Manufacturing		311821	923 Appaloosa Hills Ave	North Las Vegas	Clark County	NV	89081	0.90	3.00
	Hawaiian Treats of Reno	Retail Bakeries			311811	155 Damonte Ranch Pkwy	Reno	Washoe County	NV	89521	0.90	2.80
	Panera Bread	Retail Bakeries			311811	2400 S Rancho Dr	Las Vegas	Clark County	NV	89102	0.90	2.80
	Atwood's Dog Bakery	Retail Bakeries			311811	130 Michaelsen Dr	Fernley	Lyon County	NV	89408	0.90	2.80
	Hello Handmaid	Retail Bakeries			311811	1611 Lefty Garcia Way	Henderson	Clark County	NV	89002	0.90	2.80
	Great Buns Bakery	Retail Bakeries			311811	1798 Anelli Ct	Henderson	Clark County	NV	89012	0.90	2.70
	Whats That 15	Retail Bakeries			311811	2136 Tyler Dr	Henderson	Clark County	NV	89074	0.90	2.80
	Showboy Bakeshop	Retail Bakeries			311811	2591 Anthem Village Dr	Henderson	Clark County	NV	89052	0.90	2.80
	Vime Kool Treats	Potoil Pokorico			211011	2725 F 0+b C+	Cilvar Caringa	Lyon County	NIV/	90420	EDA Rogion	2.90

Food Wholesale and Retail



1,453 listed for Nevada

Estimated excess food generated: Low-end estimate – **4,615 tons***Doesn't include 1 facility for which we had insufficient data to develop an estimate

Data Source: Represents food wholesalers, distributors, and supermarket and grocery stores associated with 17 NAICS codes. Establishment-specific information except the annual excess food estimate was licensed to the EPA from Hoovers, Inc. in 2018

Calculations used to estimate annual excess food weight are described in EPA's 2019 publication: Technical Methodology for the EPA Excess Food Opportunities Map

								EXCESS FOOD	EXCESS FOOD	
NAME	NAICS_CODE_DESCRIPTION	NAICS CODE	ADDRESS	CITY	COUNTY	STATE	ZIP_CODE	TON YEAR LOWEST	TON YEAR HIGHEST	UNIQUEID
Ds Services of America, Inc.	All Other Specialty Food Stores	445299	4225 W Desert Inn Rd	Las Vegas	Clark County	NV	89102	0.00	117.00	18FWD111769
Ds Services of America, Inc.	All Other Specialty Food Stores	445299	1312 Capital Blvd Ste 104	Reno	Washoe County	NV	89502	0.00	117.00	18FWD157817
Dutch Brothers Coffee LLC	All Other Specialty Food Stores	445299	1449 S Carson St	Carson City	Carson City	NV	89701	0.00	117.00	18FWD152428
Edible Arrangements	All Other Specialty Food Stores	445299	7260 W Lake Mead Blvd	Las Vegas	Clark County	NV	89128	0.00	117.00	18FWD112951
Farmer Bros. Co.	All Other Specialty Food Stores	445299	460 S A St	Elko	Elko County	NV	89801	0.00	117.00	18FWD201678
Rockview Dairies, Inc.	All Other Specialty Food Stores	445299	G Ranch And Amp Mecca Rd	Amargosa Valley	Nye County	NV	89020	0.00	464.00	18FWD117862
US Foods Culinary Equipment & Supplies LLC	All Other Specialty Food Stores	445299	12663 Old Virginia Rd	Reno	Washoe County	NV	89521	0.00	117.00	18FWD156593
AUNTIE ANNE'S	Baked Goods Stores	445291	5000 #1 Meadowood Mall	Reno	NULL	NV	89502	0.00	117.00	18FWD1488
Bimbo Bakeries Usa, Inc	Baked Goods Stores	445291	300 W Bonanza Rd	Las Vegas	Clark County	NV	89106	0.00	117.00	18FWD112684
Bimbo Bakeries Usa, Inc	Baked Goods Stores	445291	1155 S Rock Blvd Ste 420	Reno	Washoe County	NV	89502	0.00	117.00	18FWD157726
CINNABON	Baked Goods Stores	445291	18 Highway 50	Stateline	NULL	NV	89449	0.00	117.00	18FWD2134
CINNABON	Baked Goods Stores	445291	3850 Las Vegas Blvd S	Las Vegas	Clark County	NV	89109	0.00	117.00	18FWD111072
Cinnabon, Inc.	Baked Goods Stores	445291	3480 S Maryland Pkwy Ste 107	Las Vegas	Clark County	NV	89169	0.00	117.00	18FWD111706
DUNKIN' DONUTS	Baked Goods Stores	445291	4455 Paradise Rd	Las Vegas	Clark County	NV	89169	0.00	117.00	18FWD111297
Krisny Kromo Doughnut Corn	Paked Goods Stores	145201	2050 Los Vogos Blud C Cto 2	Loc Vogos	Clark County	NIV/	90100	0.00	117.00	10EWD111074

Restaurants and Food Service



5,425 listed for Nevada

Estimated excess food generated: Low-end estimate – **42,566 tons** High-end estimate –**114,186 tons** *Doesn't include 113 facilities for which we had insufficient data to develop estimates

Data Source: Represents restaurants and caterers represented by 6 NAICS codes. Establishment-specific information except the annual excess food estimate was licensed to the EPA from Hoovers, Inc. in 2018

The generation factors from four research studies were used to estimate excess food generation for full-service and limited-service establishments.

SOURCE	YEAR	GENERATION FACTOR	UNITS	ESTABLISHMENT TYPE
CCG	2006	3,392 for full- service 2,494 for limited- service	lbs/employee/year	Full-service and limited service estimated separately
Draper/ Lennon	2002	3,000	lbs/employee/year	Unspecified
CCG	2015	2,760	lbs/employee/year	Full-service and limited-service estimated together
BSR	2014	0.033	lbs/revenue/year	Unspecified

Full-Service Restaurants

Mobile Food Services

Limited-Service Restaurants

Limited-Service Restaurants

722511

722513

722513

722330

Yahweh-Yired, LLC

Diverse Dogs, LLC

B & D Froyo, LLC

Hideaway Bar and Grill LLC

ADDRESS	CITY	COUNTY	STATE	ZIP CODE	LOWEST	HIGHEST	UNIQUE ID
2255 E Sunset Rd Apt 1048	Las Vegas	Clark County	NV	89119	0.02	1.70	FSV21229
1453 Summer Glow Ave	Henderson	Clark County	NV	89012	0.02	1.50	FSV46282
2525 Argent Ave	Elko	Elko County	NV	89801	0.08	20.35	FSV5353
184 H St	Hawthorne	Mineral County	NV	89415	0.17	10.50	FSV445178
6199 S Virginia St	Reno	Washoe County	NV	89502	0.22	28.50	FSV469622
301 Fremont St	Las Vegas	Clark County	NV	89101	0.31	1.70	FSV168450
868 Tahoe Blvd Ste 18 # 18-19	Incline Village	Washoe County	NV	89451	0.38	1.70	FSV124908
5055 W Sahara Ave	Las Vegas	NULL	NV	89146	0.38	1.70	FSV144337
1745 S Rainbow Blvd Ste C	Las Vegas	Clark County	NV	89146	0.38	1.70	FSV643405
5400 Mountain Vista St Ste 621	Las Vegas	Clark County	NV	89120	0.38	1.50	FSV161542
3369 Thom Blvd	Las Vegas	Clark County	NV	89130	0.38	1.50	FSV246077
1819 Baja Ln	Henderson	Clark County	NV	89012	0.38	1.50	FSV34078

EXCESS FOOD EXCESS FOOD

TON YEAR

TON YEAR

Hospitality Industry



2,102 listed for Nevada

Estimated excess food generated: Low-end estimate – 29,432 tons High-end estimate – 155,634 tons

Data Source: Represents hotels and motels, casinos, and casino hotels associated with three NAICS codes. Establishment-specific information except the annual excess food estimate was licensed to the EPA from Hoovers, Inc. in 2018

The generation factors from four studies based on empirical data collected direction from sampled hotels were used to calculate excess food generation when multiplied by each facilities' number of employees.

SOUI	RCE	YEAR	GENERATION FACTOR	UNIT								
CC	CG	2006	1,983	lbs/employee/yea	CS_CODE	ADDRESS	СІТУ	COUNTY	STATE	ZIP_CODE	EXCESS FOOD TON YEAR LOWEST	EXCESS FOOD TON YEAR HIGHEST
Okazak	i et. al.	2008	375	lbs/employee/yea	110	1610 Lake Las Vegas Pkwy 221 N Rampart Blvd	Henderson Las Vegas	Clark County Clark County	NV NV	89011 89145	0.375000 93.750000	1.983000 495.750000
CC	CG CG	2015	1,197	lbs/employee/yea		866 N Wells Ave 1091 Cobre St	Reno Wells	Washoe County NULL	NV NV	89512 89835	0.375000 0.375000	1.983000 1.983000
Tetra '	Tech	2015	997	lbs/employee/yea		1300 N Carson St 301 Fremont St	Carson City Las Vegas	Carson City NULL	NV NV	89701 89101	0.375000 0.375000	1.983000 1.983000
	viGivi internatio Crossland Las V	onar, Lic. Jegas Boulder Highway	Casino Hotels Hotels (except Casino H		721120 721110	3950 Las Vegas Blvd S 4240 Boulder Hwy	Las Vegas Las Vegas	Clark County Clark County	NV NV	89119 89121	0.375000 0.375000	1.983000 1.983000
_	Hotel Paris Aristocrat Gami	ing	Hotels (except Casino H Casinos (except Casino	-	721110 713210	Las Vegas Blvd 2485 Abbeystone Cir	Las Vegas Las Vegas	Clark County Clark County	NV NV	89107 89105	0.375000 0.750000	1.983000 3.966000
	Starpoint Resor Silver Legacy Ho	• • • • • • • • • • • • • • • • • • • •	Hotels (except Casino H Casino Hotels		721110 721120	454 NV-207 300 N Center St	Stateline Reno	Douglas County Washoe County	NV NV	89449 89505	4.312500 5.250000	22.804500 27.762000
	Solariums Direc Or Hostels LLC	t Inc	Hotels (except Casino H Hotels (except Casino H	,	721110 721110	300 N Center St NULL	Reno Boulder City	Washoe County Clark County	NV NV	89505 89006	0.562500 0.375000	2.974500 1.983000
	MGM National Atlantis Resort		Casino Hotels Hotels (except Casino H		721120 721110	NULL NULL	Las Vegas Zephyr Cove	Clark County Douglas County	NV NV	89113 89448	1.875000 0.375000	9.915000 1.983000

Healthcare Facilities



76 listed for Nevada

Estimated excess food generated: Low-end estimate -- **904 tons***Doesn't include 16 facilities for which we had insufficient data to develop estimates

Data Source: Represents healthcare facilities associated with three NAICS codes. Hospital bed data was obtained from Dept of Homeland Security's Homeland Infrastructure Foundation-Level Data (2017)

The generation factors from four studies that involved original research or which present foundation, widely cited estimates.

SOU	RCE	YEAR	FACTOR	UNITS									
Draper/	Lennon	2001	1,248.3	lbs/bed/year							EXCESS FOOD	EXCESS FOOD	
	ENR	2012	468.2		AICS_C	ADDRESS	CITY	COUNTY	STATE	ZIP_CODE	TON YEAR LOWEST	TON YEAR HIGHEST	UNIQUEID
	alsh	1993	663.4	lbs/bed/year	622110	880 ALDER AVENUE	INCLINE VILLAGE	WASHOE	NV	89451	0.6978	3.7449	18HEA3200
					622110	535 SOUTH HUMBOLDT STREET	BATTE MTN	LANDER	NV	89820	0.8141	4.36905	18HEA2382
CO	CG	2015	232.6	lbs/bed/year	622110	FIRST AND 'A' STREET	HAWTHORNE	MINERAL	NV	89415	1.2793	6.86565	18HEA3584
WILI	LIAM BEE RIRIE H	IOSPITAL	General Medical and Surgical F	lospitals	622110	1500 AVENUE 'H'	ELY	WHITE PINE	NV	89301	1.3956	7.4898	18HEA3195
SIER	RA SURGERY HO	SPITAL	Specialty (except Psychiatric ar	nd Substance Abuse) Hospit	622310	1400 MEDICAL PKWY	CARSON CITY	CARSON CITY	NV	89703	1.7445	9.36225	18HEA3221
GRO	VER C DILS MED	ICAL CENTER	General Medical and Surgical H	lospitals	622110	700 NORTH SPRING STREET	CALIENTE	LINCOLN	NV	89008	2.326	12.483	18HEA3952
SAN	A BEHAVIORAL H	EALTH - LAS VEGAS	Psychiatric and Substance Abus	se Hospitals	622210	5975 WEST TWAIN AVENUE	LAS VEGAS	CLARK	NV	89103	2.4423	13.10715	18HEA4439
CAR	SON VALLEY MED	DICAL CENTER	General Medical and Surgical H	lospitals	622110	1107 HIGHWAY 395	GARDNERVILLE	DOUGLAS	NV	89410	2.6749	14.35545	18HEA3396
LAS	VEGAS - AMG SPE	ECIALTY HOSPITAL	Specialty (except Psychiatric ar	nd Substance Abuse) Hospit	622310	4015 SOUTH MCLEOD DRIVE	LAS VEGAS	CLARK	NV	89121	2.7912	14.9796	18HEA4441
DESI	ERT VIEW REGIO	NAL MEDICAL CENTER	General Medical and Surgical H	lospitals	622110	360 SOUTH LOLA LANE	PAHRUMP	NYE	NV	89048	2.9075	15.60375	18HEA4376
MES	A VIEW REGIONA	AL HOSPITAL	General Medical and Surgical H	lospitals	622110	1299 BERTHA HOWE AVENUE	MESQUITE	CLARK	NV	89027	2.9075	15.60375	18HEA4213
CAR	SON TAHOE CON	ITINUING CARE HOSPITAL	Specialty (except Psychiatric ar	nd Substance Abuse) Hospit	622310	775 FLEISCHMANN WAY	CARSON CITY	CARSON CITY	NV	89703	3.3727	18.10035	18HEA3234
SPRI	NG MOUNTAIN S	AHARA	General Medical and Surgical H	lospitals	622110	5460 WEST SAHARA	LAS VEGAS	CLARK	NV	89146	3.489	18.7245	18HEA4415
DINI	-TOWNSEND HO	SPITAL AT NORTHERN NEVADA	Psychiatric and Substance Abus	se Hospitals	622210	480 GALLETI WAY	SPARKS	WASHOE	NV	89431	3.489	18.7245	18HEA3059
PERS	SHING GENERAL I	HOSPITAL	General Medical and Surgical H	lospitals	622110	855 SIXTH STREET	LOVELOCK	PERSHING	NV	89419	4.4194	23.7177	18HEA2651
HOD	DIZON SDECIALTY	HOSDITAL OF HENDERSON	Conoral Medical and Surgical F	locnitale	622110	SEEU C EVELEDNI VIVE	HENDEDSON	CLADK	NIV/	90122	A 5257	2/12/195	1011574506

Educational Institutions



808 listed for Nevada

Estimated excess food generated: Low-end estimate – **5,653 tons** High-end estimate – **28,407 tons** *Doesn't include 10 facilities for which we had insufficient data to develop estimates

Data Source: Includes colleges and universities and public and private elementary and secondary schools. The data for each type of institution were collected from publicly accessible databases available at National Center for Education Statistics from 2015 and 2016

Calculations used to estimate annual excess food weight are described in EPA's 2019 publication: Technical Methodology for the EPA Excess Food Opportunities Map

								EXCESS FOOD TON YEAR	EXCESS FOOD TON YEAR	
NAME	SCHOOL_TYPE	ADDRESS	CITY	COUNTY	STATE	ZIP_CODE	PHONE	LOWEST	HIGHEST	UNIQUEID
William G Bennett Elementary School	Public Elementary & Secondary	2750 S. Needles Hwy	Laughlin	Clark County	NV	89029	(702)298-3378	3.006000	14.154920	EDU2018040120
Laughlin Jr/Sr High School	Public Elementary & Secondary	1900 Cougar Dr.	Laughlin	Clark County	NV	89029	(702)298-1996	3.114000	14.663480	EDU2018040263
Harry Reid Elementary School	Public Elementary & Secondary	300 Michael Wendell Way	Searchlight	Clark County	NV	89046	(702)297-1224	0.117000	0.550940	EDU2018042283
Sandy Valley Jr/Sr High School	Public Elementary & Secondary	1420 E. Pearl Ave.	Sandy Valley	Clark County	NV	89019	(702)723-5344	1.089000	5.127980	EDU2018044123
Sandy Valley Elementary School	Public Elementary & Secondary	1420 E. Pearl Ave.	Sandy Valley	Clark County	NV	89019	(702)723-5344	1.125000	5.297500	EDU2018044124
Goodsprings Elementary School	Public Elementary & Secondary	385 W. San Pedro Ave.	Goodsprings	Clark County	NV	89019	(702)874-1378	0.144000	0.678080	EDU2018044233
Shirley & Bill Wallin Elementary School	Public Elementary & Secondary	2333 Canyon Retreat Dr	Henderson	Clark County	NV	89044	(702)799-5776	8.154000	38.396280	EDU2018044765
Martha P King Elementary School	Public Elementary & Secondary	888 Adams Blvd	Boulder City	Clark County	NV	89005	(702)799-8260	4.194000	19.749080	EDU2018045028
Elton M Garrett Junior High School	Public Elementary & Secondary	1200 Ave. G	Boulder City	Clark County	NV	89005	(702)799-8290	3.915000	18.435300	EDU2018045031
Andrew Mitchell Elementary School	Public Elementary & Secondary	900 Ave. B	Boulder City	Clark County	NV	89005	(702)799-8280	3.195000	15.044900	EDU2018045040
Boulder City High School	Public Elementary & Secondary	1101 Fifth St.	Boulder City	Clark County	NV	89005	(702)799-8200	5.472000	25.767040	EDU2018045045
GRACE CHRISTIAN ACADEMY	Private Elementary & Secondary	512 CALIFORNIA AVE	BOULDER CITY	Clark County	NV	89005	NULL	0.144000	0.678080	EDU2018045094
NEW SONG CHRISTIAN ACAD	Private Elementary & Secondary	1291 CORNET ST	HENDERSON	Clark County	NV	89052	NULL	0.063000	0.296660	EDU2018045118
Del E Webb Middle School	Public Elementary & Secondary	2200 Reunion Dr.	Henderson	Clark County	NV	89052	(702)799-1305	15.939000	75.054980	EDU2018045121
Steve Schorr Elementary School	Public Elementary & Secondary	11420 Placid Street	Las Vegas	Clark County	NV	89183	(702)799-1380	7.380000	34.751600	EDU2018045135
Freelow Christian Flamentam Calcad	Duddie Flementem () Consulation	400F Chambers Asse	1	Claul. Carret	ALV /	00141	/702)700 2274	0 505000	40.006700	EDU204004E4.C4

Correctional Institutions



45 listed for Nevada

Estimated excess food generated: Low-end estimate -2,632 tons High-end estimate -4,754 tons

Data Source: Represents correctional facilities associated with a single NAICS code. Establishment-specific information except the annual excess food estimate was licensed to the EPA from Hoovers, Inc. in 2018

The generation factors from six studies based on empirical data collected from various prisons and then multiplied by the number of employees and inmates per an employee.

STUDY	YEAR	GENERATION FACTOR	UNITS									
Marion, J.	2000	1.00	lbs/inmate/ day		ADDRESS	orn,	COUNTY	STATE	JID CODE	TON YEAR	TON YEAR	I I I I I I I I I I I I I I I I I I I
D /	2001	1.00	lbs/inmate/	DE	ADDRESS 1721 Snieder Ave	CITY Carson City	COUNTY Carson City	STATE NV	ZIP_CODE 89702	LOWEST	HIGHEST	UNIQUEID
Draper/Lennon	2001	1.00	day	H		Carson City	Carson City	NV	_	1.92355	3.4748	
77 1				⊢	135 Keddie St	Fallon	Churchill County		89406	2.404437	4.3435	COR20180948
Kessler	2004	1.20	lbs/inmate/	_	301 Goldstar St	Henderson	Clark County	NV	89012	2.885325	5.2122	
Consulting	2004	1.20	day	┡	1368 Cathy Ln	Minden	Douglas County	NV	89423	3.366213	6.0809	COR20180977
9			lbs/inmate/	_	100 Conservation Rd	Tonopah	Nye County	NV	89049	3.8471	6.9496	COR2018077
Mendrey, K.	2013	1.25	_	_	5500 Snyder Ave # 89	Carson City	Carson City	NV	89701	3.8471	6.9496	COR201803927
			day		500 Hillside Dr	Mesquite	Clark County	NV	89027	4.808875	8.687	COR201803717
			lbs/inmate/		335 N Broadway St	Fallon	Churchill County	NV	89406	4.808875	8.687	COR201802999
Goldstein, N.	2015	1.40	day		2055 E Prater Way	Sparks	Washoe County	NV	89434	4.808875	8.687	COR201801895
			_		3430 Las Vegas Blvd N	Las Vegas	Clark County	NV	89115	4.808875	8.687	COR201803038
CalRecycle	2018	0.85	lbs/inmate/		6577 Barbary Cir	Las Vegas	Clark County	NV	89103	5.289763	9.5557	COR201804248
Carkecycle	2016	0.83	day		124 Susie Creek Rd	Carlin	Elko County	NV	89822	5.289763	9.5557	COR20180756
Nevada Department of Co	rrections	Correctional Institu		,	225 Sunshine Ln	Reno	Washoe County	NV	89502	5.289763	9.5557	COR201802118
Nevada Department of Co		Correctional Institu			Hc 10 Box 10813	Ely	White Pine County	NV	89301	5.289763	9.5557	COR201805072
County of Elko		Correctional Institu			665 W Silver St	Elko	Elko County	NV	89801	5.77065		COR201804262

Food Banks



2 listed for Nevada

Estimated excess food generated: Low-end estimate -- 196 tons High-end estimate - 23,181 tons

Data Source: Represents facilities that recover excess food to feed people across the US. Food bank information was collected in 2015 from Feeding America, and includes food banks as well as Partner Distribution Organizations and Regional Distribution Organizations

Feeding America provided data on generation of excess food as reported by individual food banks in its network, where available.

Name	Address	City	County	State	Zip Code	EXCESS FOOD TON YEAR LOWEST	EXCESS FOOD TON YEAR HIGHEST
Food Bank of Northern Nevada	550 Italy Dr	McCarran	Storey County	NV	89434	154.9565	
Three Square	4190 N. Pecos Rd.	Las vegas	Clark County	NV	89115	41.221	16752.356

Excess Food Recipients

Food Banks



2 listed for Nevada

Data Source: Represents facilities that recover excess food to feed people across the US. Food bank information was collected in 2015 from Feeding America, and includes food banks as well as Partner Distribution Organizations and Regional Distribution Organizations

Name	Address	City	County	State	Zip Code
Food Bank of Northern Nevada	550 Italy Dr	McCarran	Storey County	NV	89434
Three Square	4190 N. Pecos Rd.	Las vegas	Clark County	NV	89115

Anaerobic Digestion Facilities



5 listed for Nevada

Data Source: Represents operational anaerobic digestion facilities that could potentially accept excess food. The data was compiled from lists maintained by US EPA staff and the AgSTAR program.

Туре	Name	Address	City	County	State	Zip Code
Water Resource Recovery Facility	City of Las Vegas Water Pollution Co	r 6005 E. Vegas Valley Driv	Las Vegas	Clark	NV	89142
Water Resource Recovery Facility	MINDEN-GARDNERVILLE SD WWTP	1790 Hwy 395	Minden	Douglas	NV	89423
Water Resource Recovery Facility	TRUCKEE MEADOWS WRF - Reno	8500 CLEAN WATER WAY	RENO	WASHOE	NV	89502
Water Resource Recovery Facility	CARSON CITY WWRF	3305 E. FIFTH ST.	CARSON CITY	Lyon	NV	89701
Water Resource Recovery Facility	ELKO WRF	1600 STP Road	Elko	Elko	NV	89801

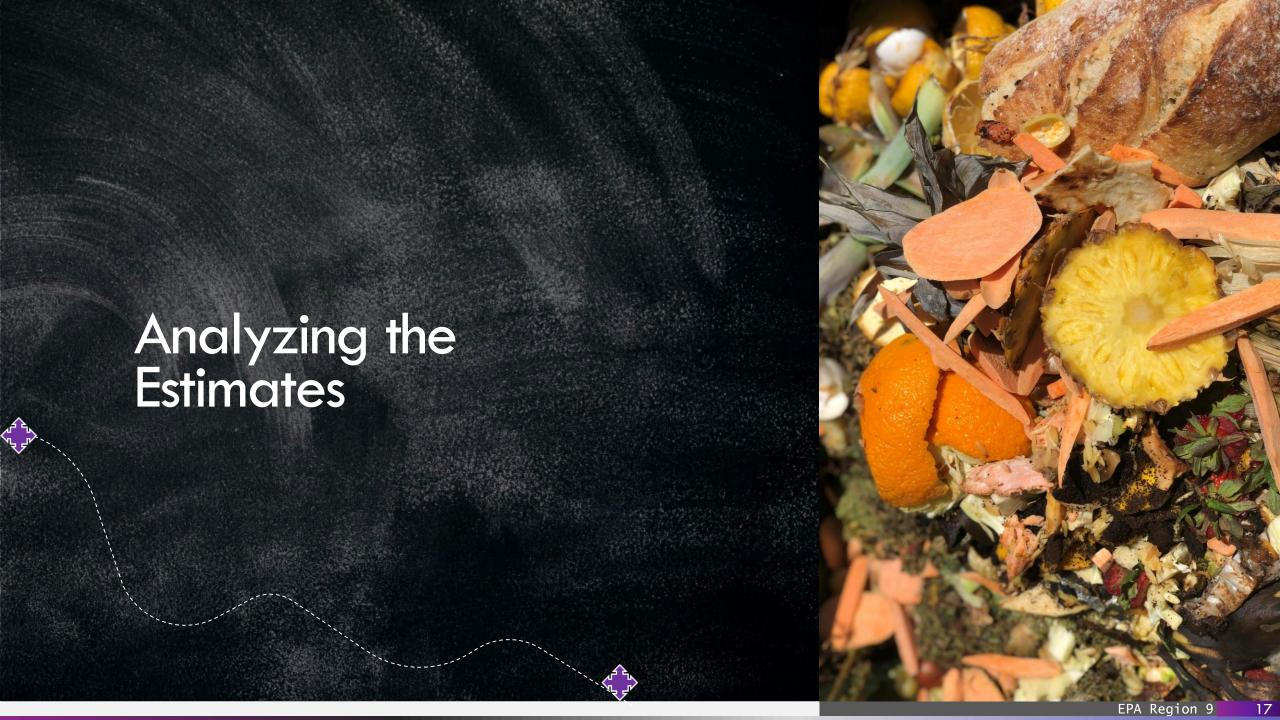
Compost Facilities

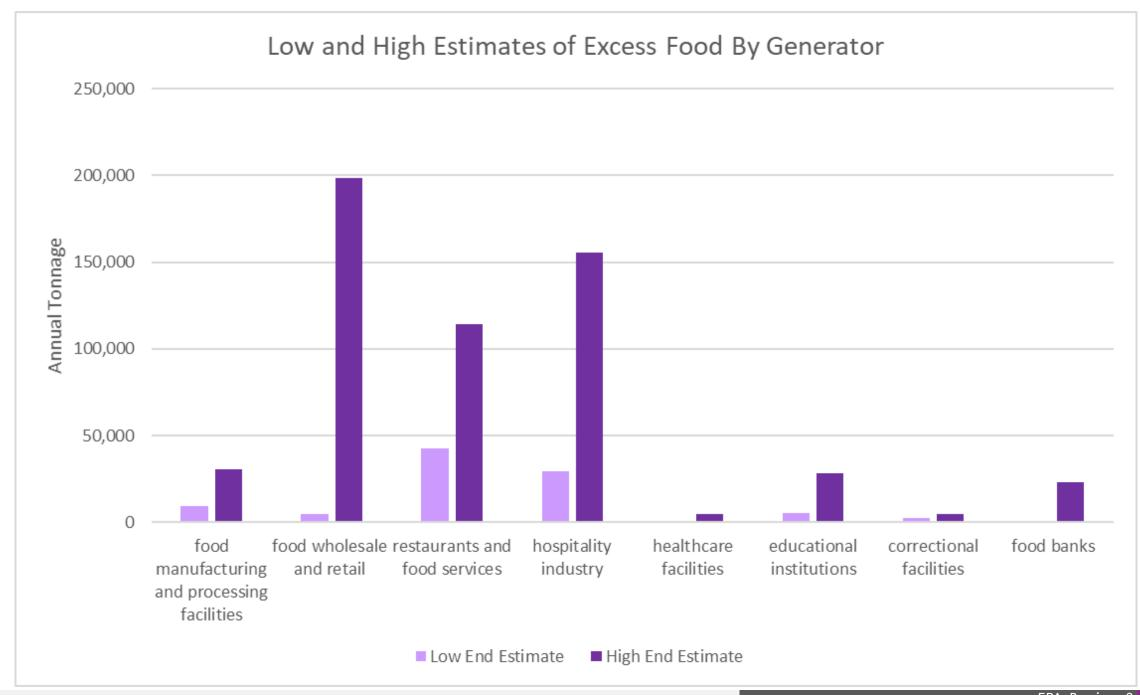


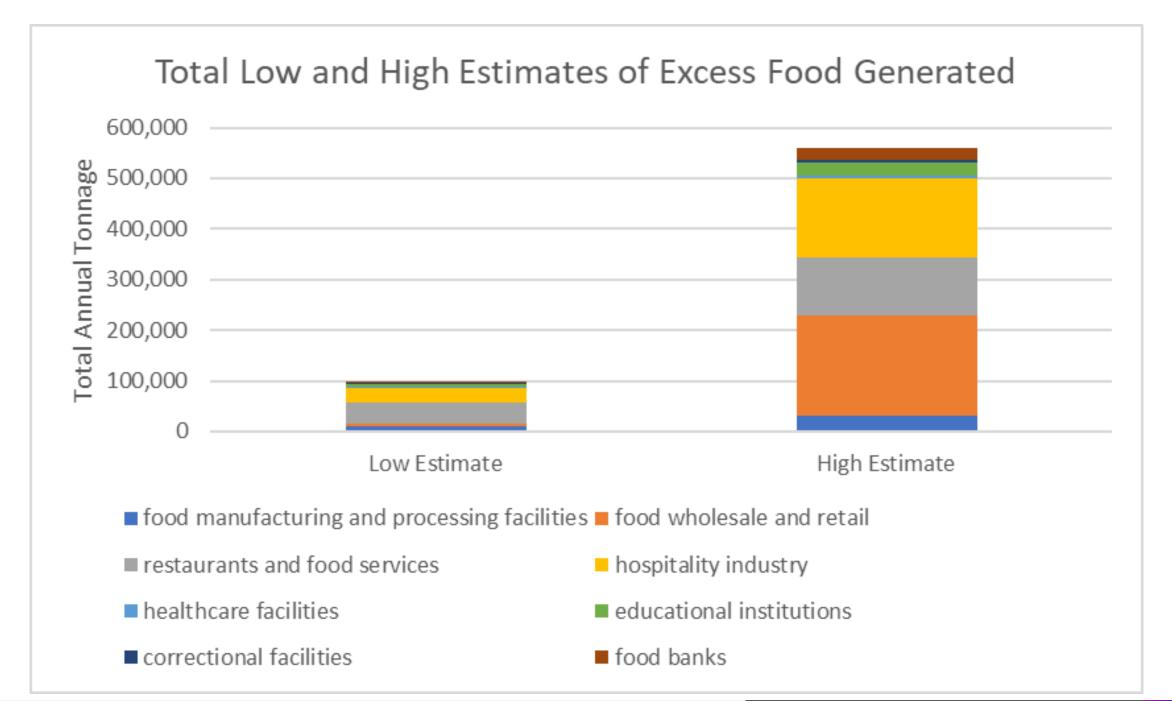
7 listed for Nevada

Data Source: Represents operational composting facilities that may accept excess food as a feedstock. This data was compiled in 2018 from state agencies and their websites.

Туре	Name	Address	City	County	State	Zip Code
Compost Facility	Bently Agrowdynamics Compost F	Faci Po Box 127	MINDEN	Douglas County	NV	89423
Compost Facility	Genoa Trees And Landscaping	2181 Us Hwy 395		Douglas County	NV	89423
Compost Facility	Nncc Compost Plant	1721 Snyder Ave	Carson City	Carson City	NV	89702
Compost Facility	Ponderosa Dairy	Po Box 70	AMARGOSA VALLEY	Nye County	NV	89020
Compost Facility	Wendover Compost Facility	Po Box 2825	WEST WENDOVER	Elko County	NV	89883
Compost Facility	Western Elite, Inc.	6345 East Bonanza Road		Clark County	NV	89110
Compost Facility	Full Circle Compost		Minden	Douglas County	NV	89423







More Generation Factors

EPA's Wasted Food Measurement Methodology Scoping Memo (July 2020)

If you have business specific statistics, then it's possible to use the food waste generation figures detailed in our most recent report and used in EPA's "Facts and Figures Report."

TABLE 1. AVERAGE FOOD WASTE AND EXCESS FOOD GENERATION FACTORS (2016)

HIGH LEVEL SECTOR	CATEGORY	SECTOR	GENERATION FACTOR	UNITS
Industrial	N/A	Manufacturing/ Processing	0.09	Lbs/sales \$/year
Residential	N/A	Residential	340.42	Lbs/household/year
			17.04	Percent food waste (of total household waste)
Commercial	Food Retail/Wholesale	Supermarkets	2.04	Tons/employee/year
			0.38	Tons/employee/year
			104.88	Tons/establishment/year
		Supercenters	10.00	Lbs/thousand \$ revenue
		Food Wholesale	120.68	Tons/facility/year
			0.01	Tons/thousand \$ revenue
	Hospitality	Hotels	1,137.83	Lbs/employee/year
		Restaurants/Food	3,050.67	Lbs/employee/year
		Services (full	39.13	Tons/facility/year
		service)	33.00	Lbs/thousand \$ revenue/year
		Restaurants/Food	2,751.33	Lbs/employees/year
		Services (limited	40.91	Tons/facility/year
		service)	33.00	Lbs/thousand \$ revenue/year
		Sports Venues	0.31	Lbs/visitor/year
Institutional	N/A	Hospitals	653.14	Lbs/bed/year
			0.47	Lbs/meal
		Nursing Homes	657.00	Lbs/bed/year
			0.55	Lbs/meal
		Military Installations	105.27	Lbs/person/year
		Office Buildings	169.85	Lbs/employee/year
			0.22	Tons/1000 sq ft/year
		Correctional Facilities	1.12	Lbs/inmate/day
		Colleges and	0.36	Lbs/student/meal
		Universities	0.44	Lbs/student/meal
			0.01	Tons/student/year
		K-12 Schools	21.99	Lbs/student/year
			0.43	Lbs/meal
N/A	N/A	Food Banks	299	Tons/establishment

Initial Thoughts

- If the goal for the baseline is to estimate the potential excess food that could be collected for donation, then EPA's Excess Food Opportunities Map is a good starting point.
 - Depending on available Nevada specific data, you could further refine the estimates and use the most relevant generation factors from EPA's Excess Food Opportunities Map technical methodology or in EPA's Wasted Food Measurement Methodology Scoping Memo (July 2020)
 - For example, if you have data on the number of hotel employees you could use the generation factor of 1,137.83 lbs/employee/year, arriving at a single estimate per a generator rather than a range.
- If the goal is to develop a baseline for the total amount of excess food and food waste that is generated in the state, then additional generators would need to be included such as:
 - The residential sector (multifamily and single family)
 - Sports venues
 - Office buildings
 - Nursing homes
 - Military installations
- Then gather available data/develop estimates on excess food and food waste sent to each of the recipient types/ management pathways

Pathways



Questions?

Jenny Stephenson US EPA Region 9

Stephenson.jenny@epa.gov

